

Northwell Health - Phelps Memorial Hospital - 5 North, Northwell Healt...

From August 2021 to October 2021

◆ PATIENT DEMOGRAPHICS

Reasons for Monitoring

Possible Adverse Events

Patient Conditions

Patient Risk Factors

Reasons for Discharge

♦ UTILIZATION

AvaSure Device Utilization

Patients Monitored

Length of Stay

Total Monitoring Hours

♦ STAFF INTERVENTIONS

Stat Alarm Response Time

Stat Alarms

Pre-Recorded Announcements

Verbal Interventions

◆ EVENTS PREVENTED

Hospital Reported Fall Events Prevented

Hospital Reported Devices Maintained

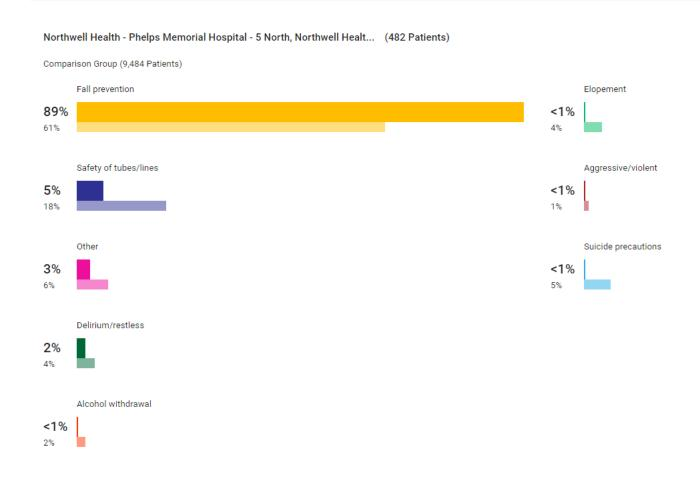
Hospital Reported Elopements Prevented

Hospital Reported Abusive Behavior Events Prevented

Hospital Reported Other Adverse Events Prevented

Hospital Reported Total Adverse Events Prevented

Reasons for Monitoring • Primary Reasons





Reasons for Monitoring • Primary Other Reasons

From August 2021 to October 2021

Northwell Health - Phelps Memorial Hospital - 5 North, Northwell Healt...

SEIZURE (3)	
SEIZURES (2)	
MONITORING (2)	
PERIPHERAL IV LOCATIONS (1)	
SEIZURE PRECAUTIONS (1)	

MONITORING FOR SEIZURE (1)
PT. CAN NOT MOVE TO RING CALL BELL (1)
WALKER (1)
MOBILITY RESTRICTION DUE TO MEDICAL CONDITION (1)
EEG CONTINUOUS MONITORING FOR SEIZURE ACTIVITY (1)





Reasons for Monitoring • Other Reasons

From August 2021 to October 2021

Northwell Health - Phelps Memorial Hospital - 5 North, Northwell Healt... (70 Patients)

MONITORING (7) HARD OF HEARING (5) MOBILITY AID (WALKER) (3) PERIPHERAL IV LOCATION (3) CONFUSION (3) HARD AT HEARING (2) PERIPHERAL IV (2) MOBILITY AID (2) SEIZURE PERCAUTION (2) PERIPHERAL IV (LEFT ARM) HARD OF HEARING (1) PERIPHERAL IV LOCATION, FOLEY CATHETER, L IV LINE R HAND (1) PERIPHERAL IV / MEDICAL RESTRAINTS (1) PERIPHERAL IV LOCATION, RT FA (1) OXYGEN (1) SEIZURE PRECAUTIONS (1) MOBILITY WALKER HX FALLS (1) HARD OF HEARING MOBILITY AID (1) MOBILITY AID (WALKER) / MONITORING (1) HALLUCINATIONS, CONFUSION. (1) MOBILITY AID WALKER FALLS (1) CONFUSION / MOBILITY AID (WALKER) (1) MOBITITY AID (WALKER) (1) MONITORING /BIPAP/OXYGEN (1) HARD @ HEARING (1) PHERIPHERAL IV LOCATION, L WRIST, L BRAIN SURGERY TODAY, UND (1)

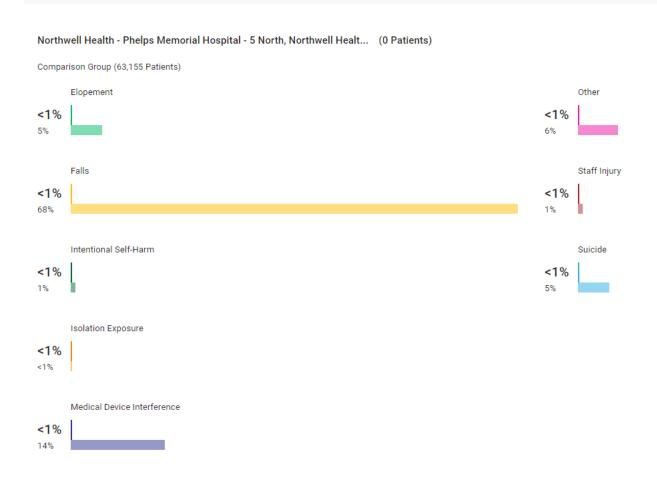
PERIPHERAL IV (L.F.A.) (1) IV R.WRIST (1) CONFUSED (1) IMPULSIVE, MOBILITY AID WALKER (1) MOBILITY AID WALKER (1) NCOT /NG-TUBES (1) MONITORING/HARD OF HEARING/DEMENTIA (1) CENTAL LINES/DRAINS LOCATION (1) IMPULSIVE (1) PATIENT NEED TO KEEP OXYGEN AT ALL TIMES (1) MONITORING / PERIPHERAL IV (1) PERIPHERAL IV(L&R) ?OXYGEN (1) LEGALLI BLIND (1) PERIPHERAL IV LOCATION, RVA, MONITORING (1) IV (1) PERIPHERA IV LOCATION (1) PERIPHERAL IV LOCATION, CENTRAL LINES, MONITORING, NG/GI/JP D (1) PERIPHERAL IV LOCATION LEFT SIDE (1) MONITORUNG (1) RT AC IV, WAKER, MONIYORING (1) PERIPHERAL IV / MOBILITY AID (WALKER) (1) BEHAVIOR PROBLEMS (1) EOSTOMY R LOWER A&D KEEPS BEING PULLED OFF (1) HARD OF HEARING/PERIPHERAL IV LOCATION (1)





NG TUBE (1)

Possible Adverse Events • Primary Possible Events





Possible Adverse Events • Primary Other Possible Events

From August 2021 to October 2021

Northwell Health - Phelps Memorial Hospital - 5 North, Northwell Healt...

No Data





Possible Adverse Events • Other Possible Events

From August 2021 to October 2021

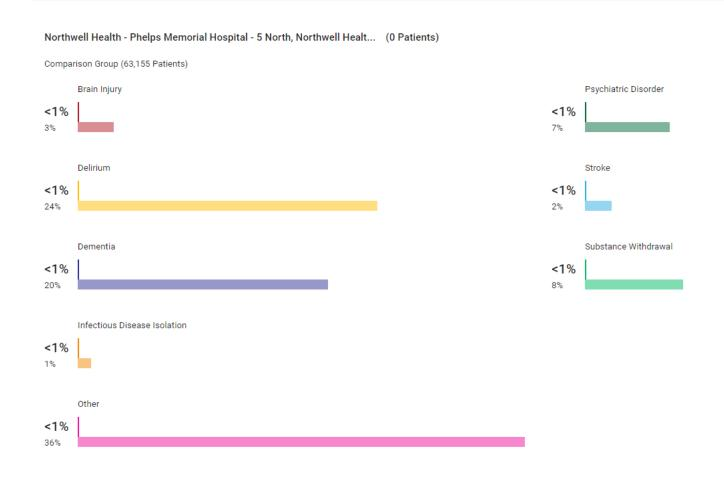
Northwell Health - Phelps Memorial Hospital - 5 North, Northwell Healt... (0 Patients)

No Data





Patient Conditions • Primary Patient Conditions





Patient Conditions • Primary Other Patient Conditions

From August 2021 to October 2021

Northwell Health - Phelps Memorial Hospital - 5 North, Northwell Healt...

No Data



Patient Conditions • Other Patient Conditions

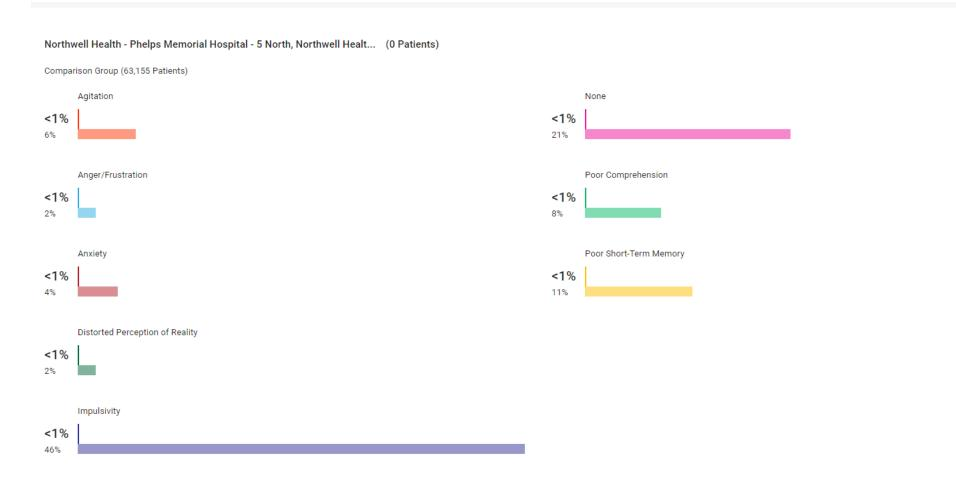
From August 2021 to October 2021

Northwell Health - Phelps Memorial Hospital - 5 North, Northwell Healt... (0 Patients)

No Data



Patient Risk Factors • Primary Risk Factors





Patient Risk Factors • Other Risk Factors

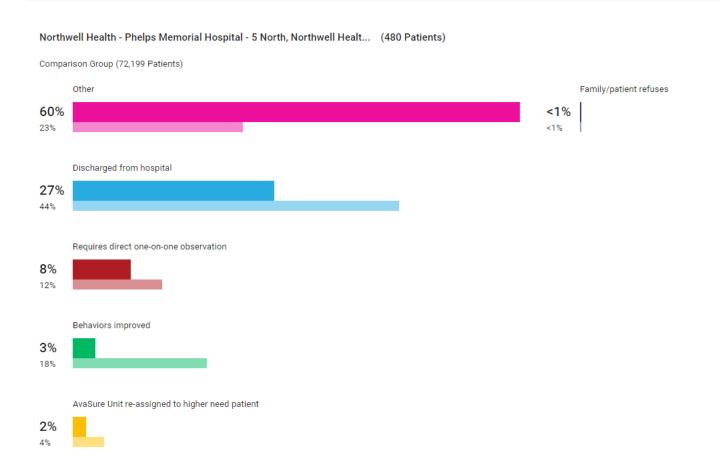
From August 2021 to October 2021

Northwell Health - Phelps Memorial Hospital - 5 North, Northwell Healt... (0 Patients)

No Data



Reasons for Discharge • Primary Reasons





Reasons for Discharge • Other Reasons

From August 2021 to October 2021

Northwell Health - Phelps Memorial Hospital - 5 North, Northwell Healt... (291 Patients)

AUTOMATIC PATIENT DISCHARGE (259)
CAMERA CHANGE (3)
PATIENT TRANSFERRED TO 5 NORTH (2)
GOING TO THE UNIT (1)
CAMERA DONT WORK (1)
PATIENT MOVED TO ICU POST-SURGERY (1)
REENTER INFO (1)
PATIENT GOES TO OR AND THEN IS TRANSFERRED TO ICU (1)
PATIENT WENT TO TELE 518-2 (1)
RE-ENTERING PATIENT INFORMATION (1)
TRANSFER TO UNIT (1)
PT TRANSFER TO 2 NORTH (1)
PT. DISCHARGED TO 1 SOUTH (1)
PATIENT EXPIRED (1)
PATIEN TRANSFER TO ICU AND THEY DON'T NEED THE MONITOR! (1)

WRONG INFORMATION (1)
PT. NO LONGER REQUIRES TELESITTER MONITORING (1)
NURSE ASKED TO BE DISCONTINUED (1)
RN LIZA STATED PT WILL BE DISCHARGED (1)
AS PER RN DANIELLA (1)
SITTER SITTING WITH PATIENT (1)
N/A (1)
PT. ADMITTED TO 5 NORTH (1)
PT. TRANFERRED TO 2 NORTH (1)
ACUITY CHANGE(TRANSFER TO ICU) (1)
PATIENT TRANSFERRED TO ICU (1)
PATIENT ADMITTED TO 5 NORTH (1)
CAMERA WAS OFF COUPLE TIMES (1)
SWITCH CAMERA (1)
DOES NOT NEED TELE SERVICES (1)





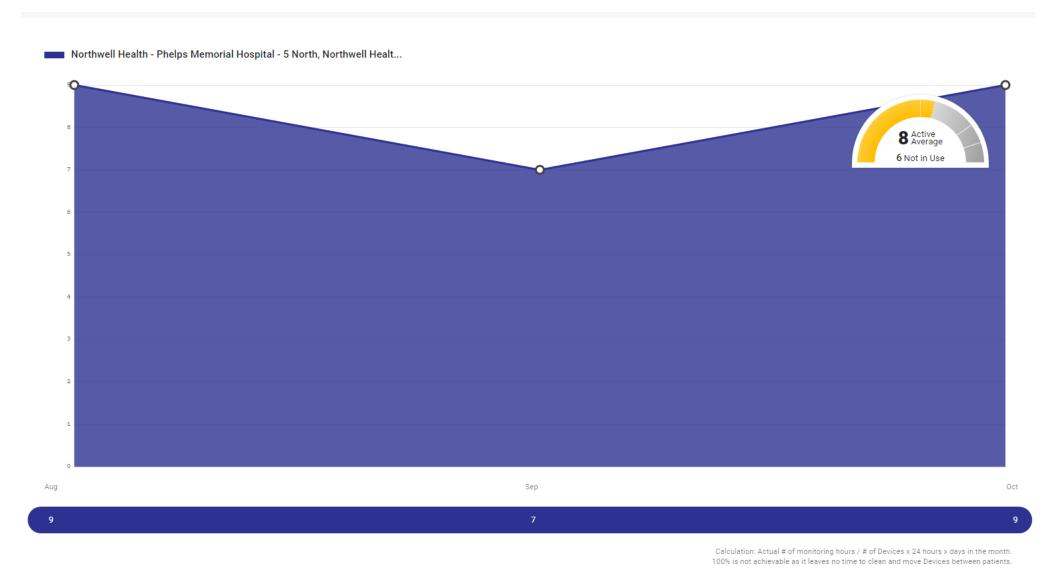
AvaSure Device Utilization • Average Percentage







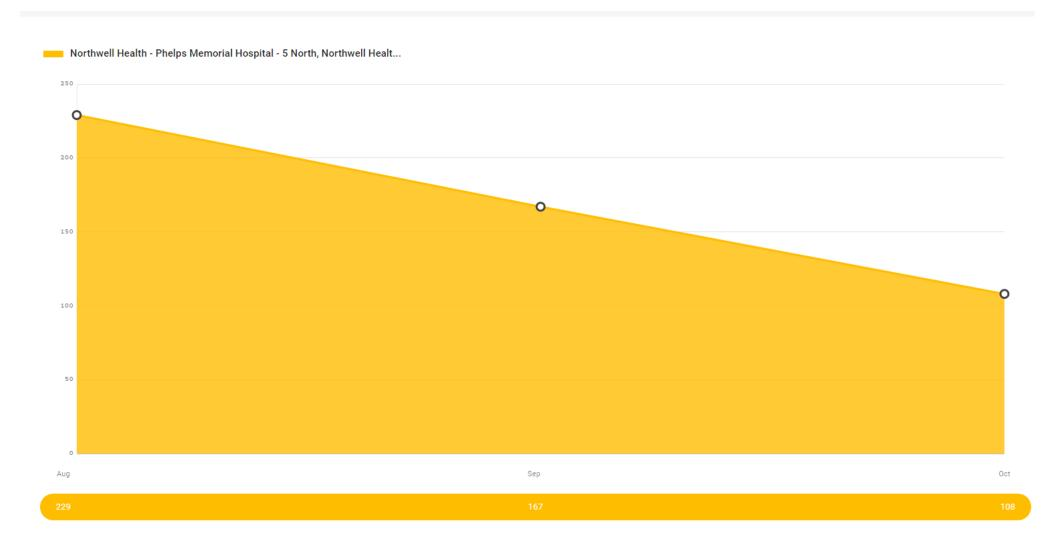
AvaSure Device Utilization • Average Device Count





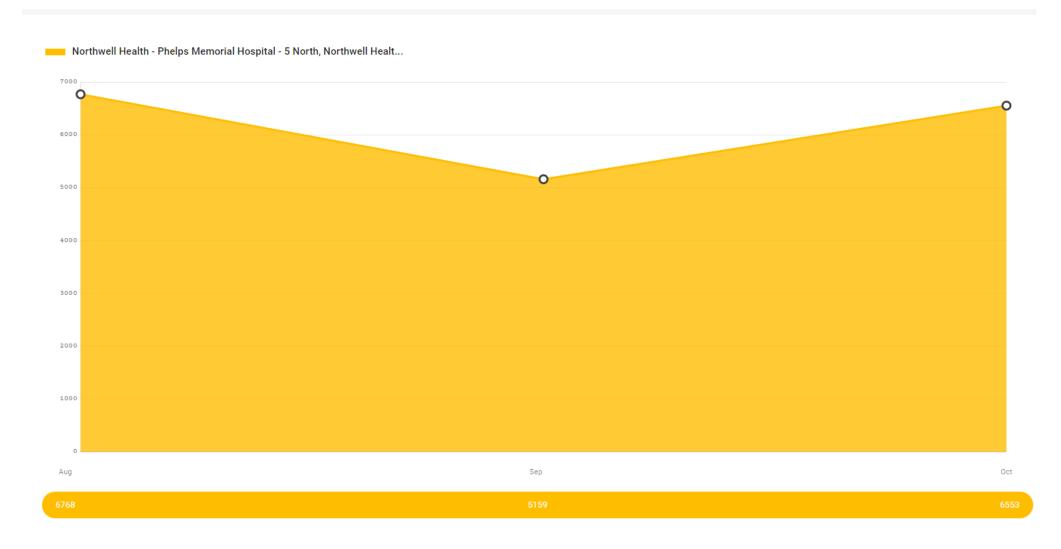


Patients Monitored • Count



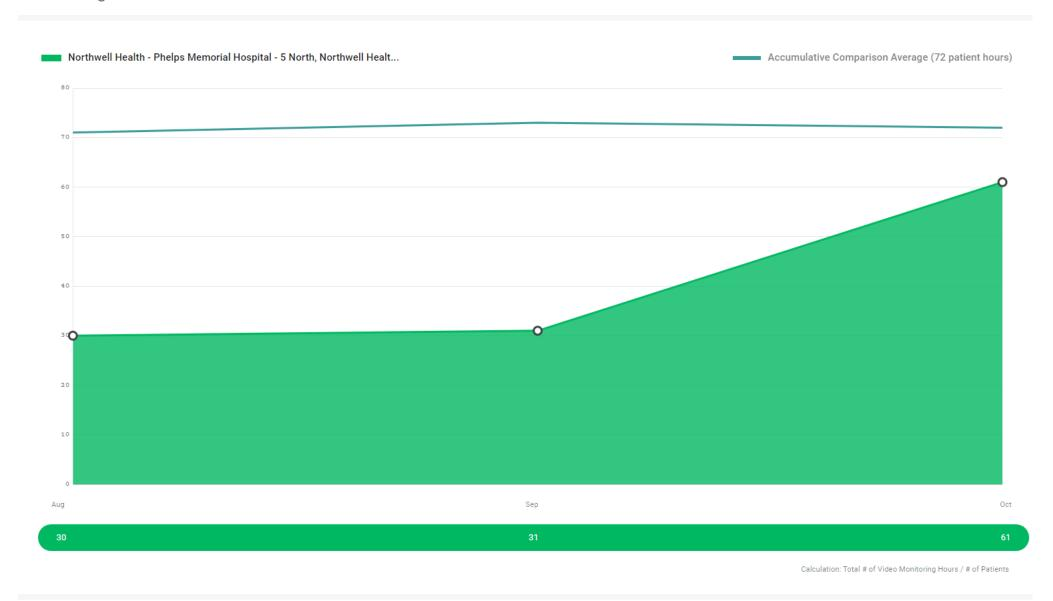


Patients Monitored • Hours





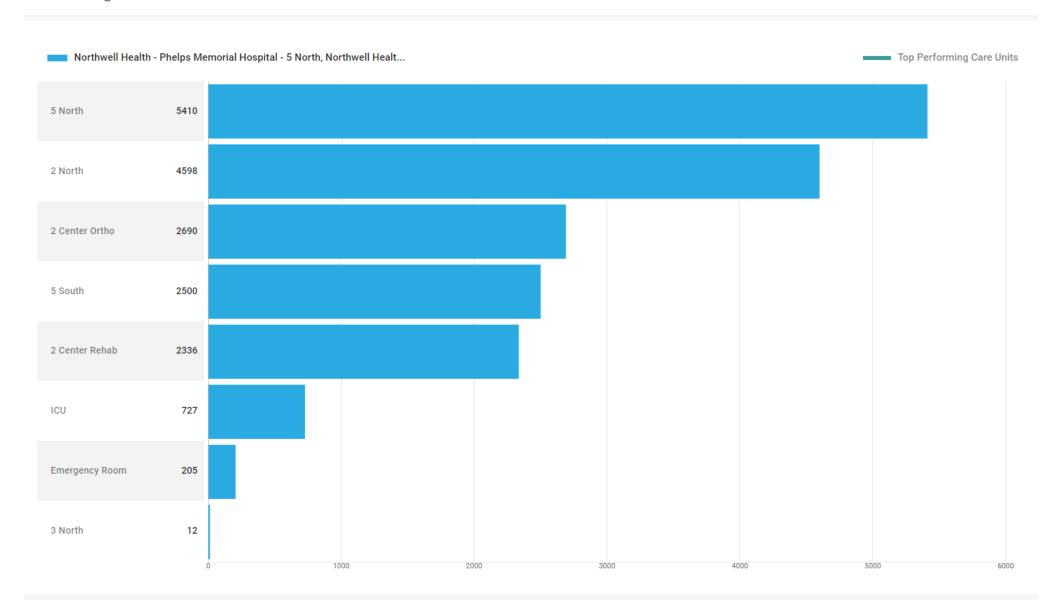
Length of Stay • Average Patient Monitoring







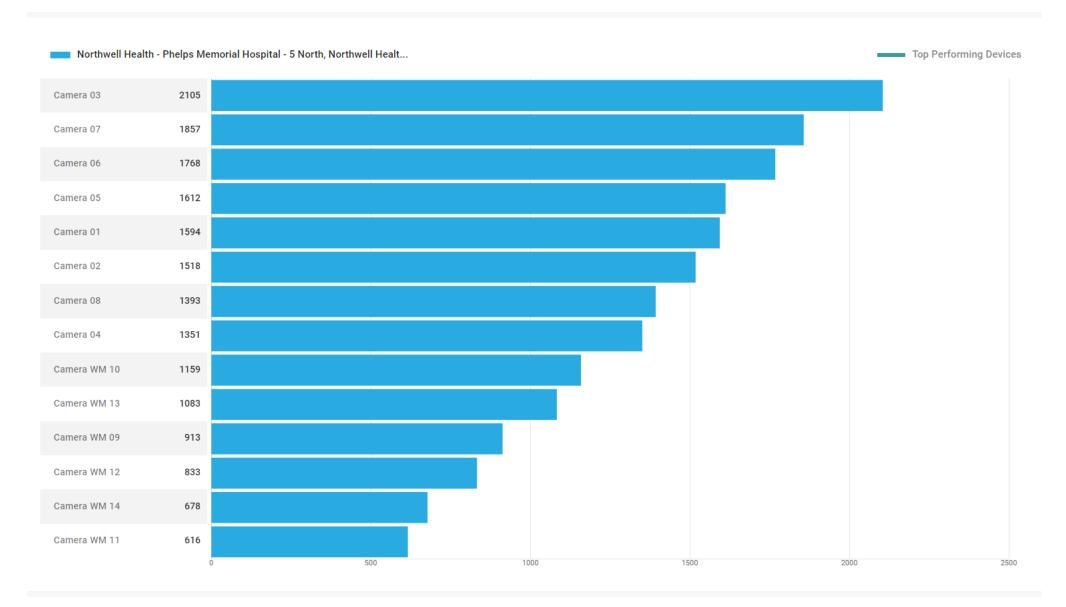
Total Monitoring Hours • Per Care Unit







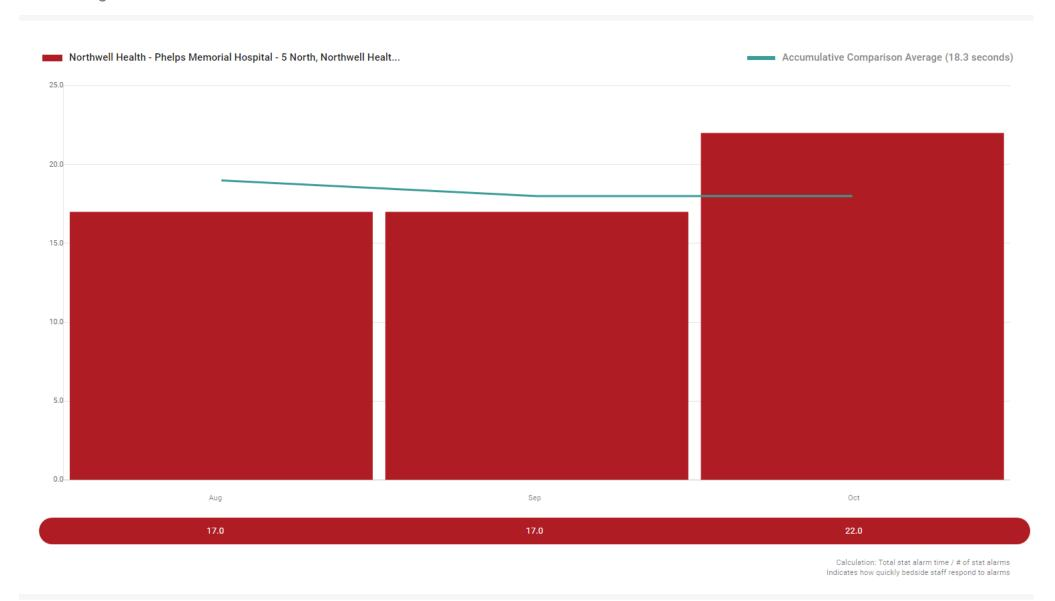
Total Monitoring Hours • Per Device





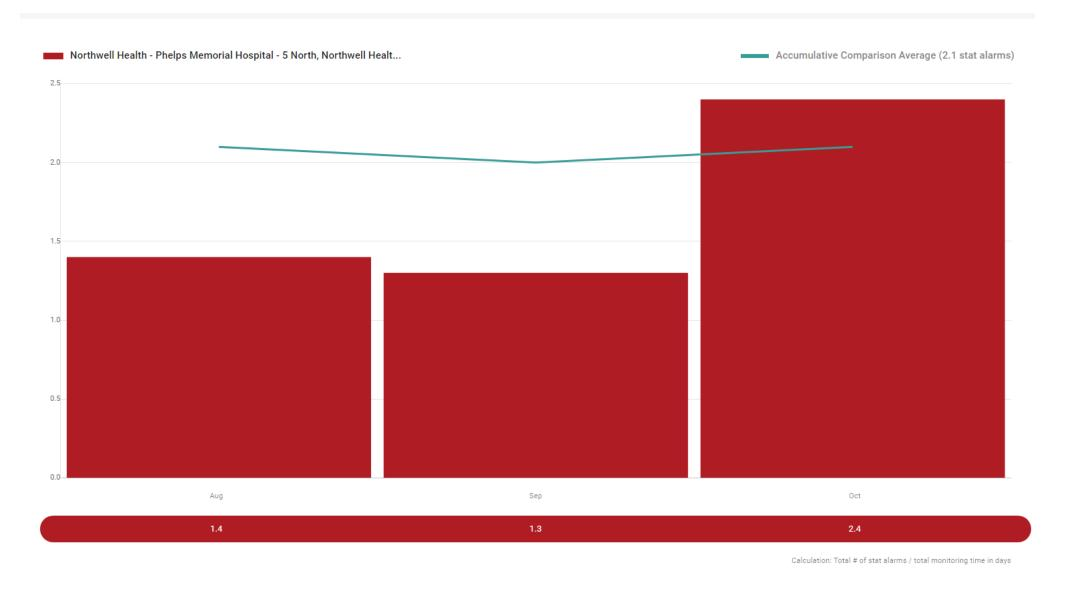


Average Stat Alarm Response Time





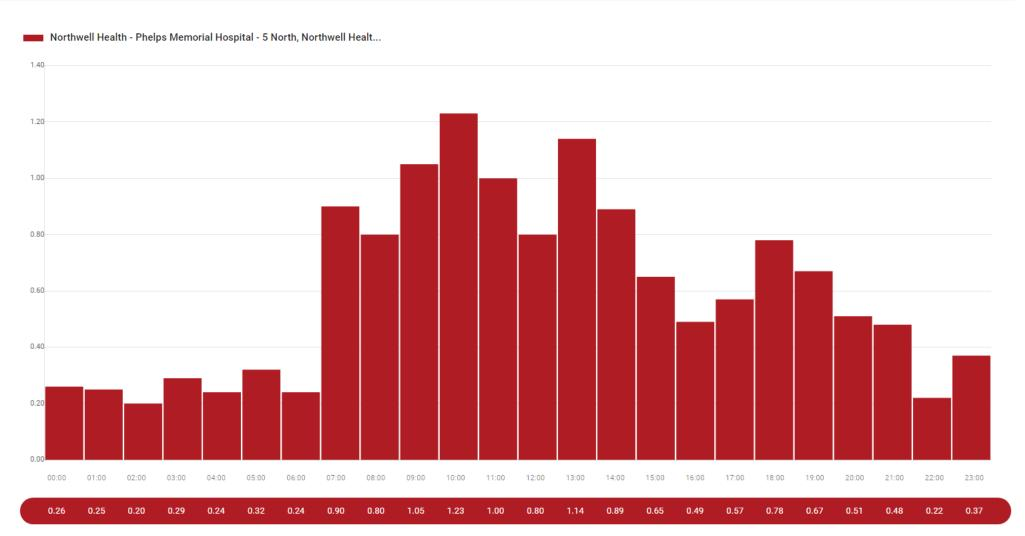
Average Stat Alarms Per Patient Day





Average Stat Alarms Per Hour

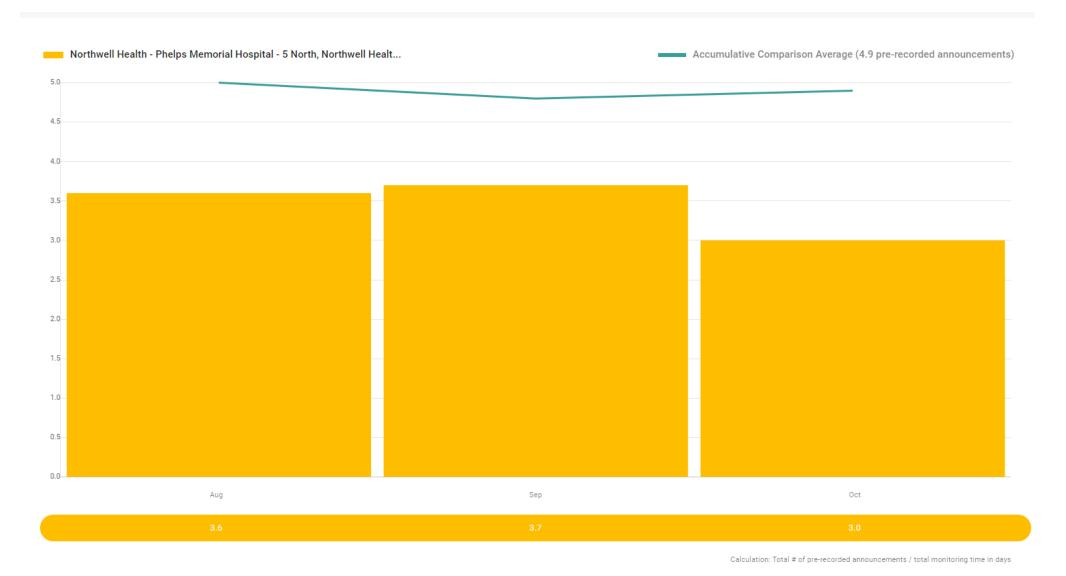
From August 2021 to October 2021



Calculation: Total # of stat alarms per hour / number of days

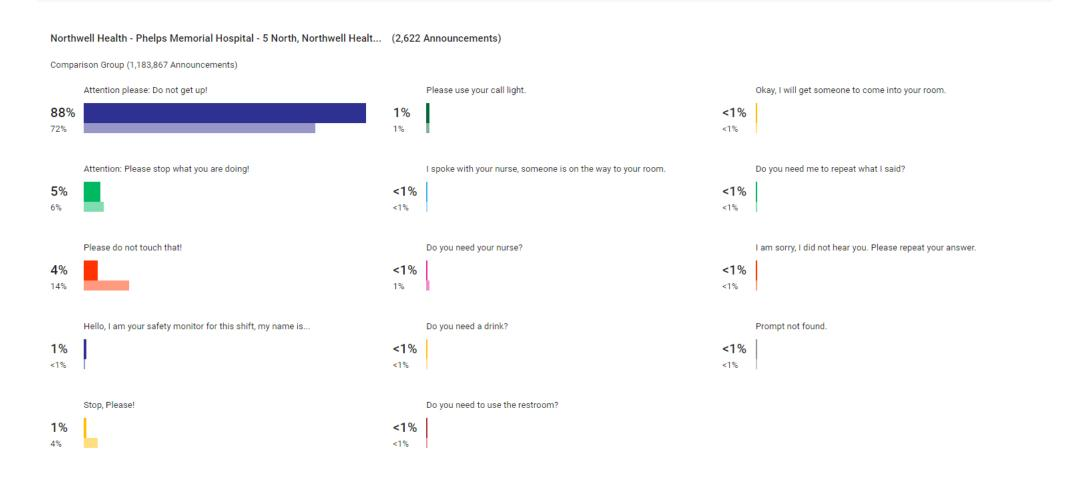


Average Pre-Recorded Announcements Per Patient Day





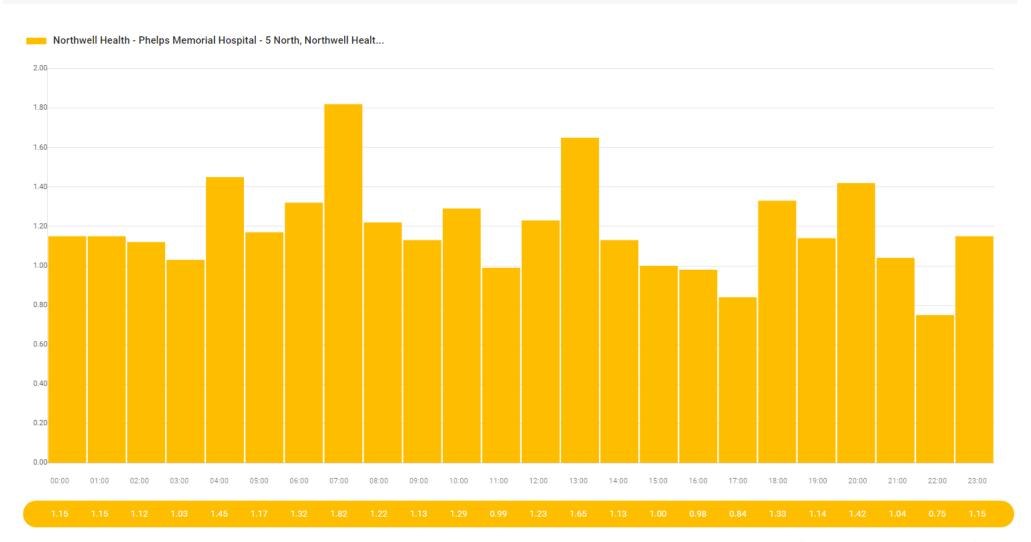
Pre-Recorded Announcement Type Usage





Average Pre-Recorded Announcements Per Hour

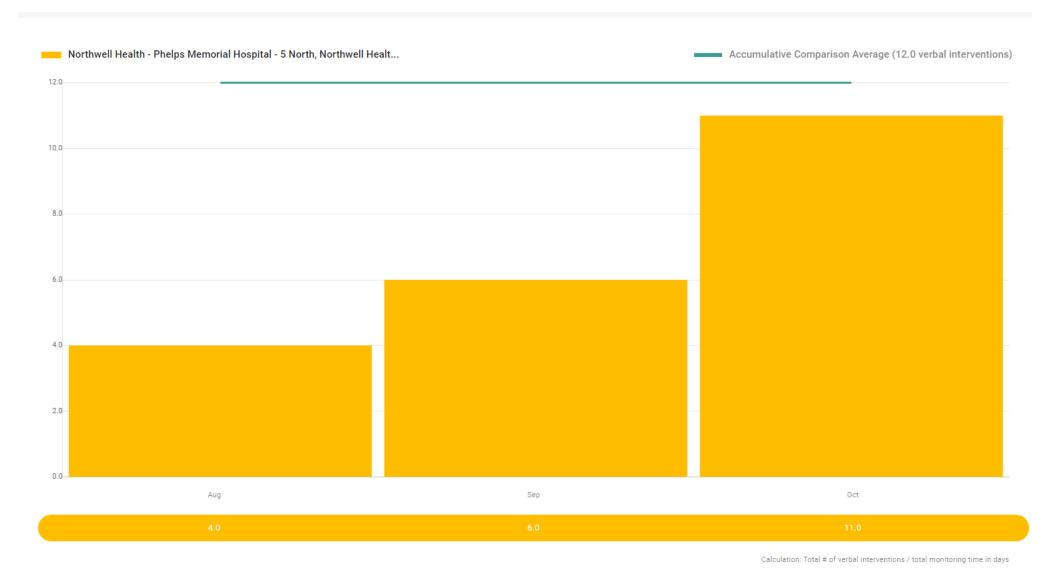
From August 2021 to October 2021



Calculation: Total # of pre-recorded announcements per hour / number of days



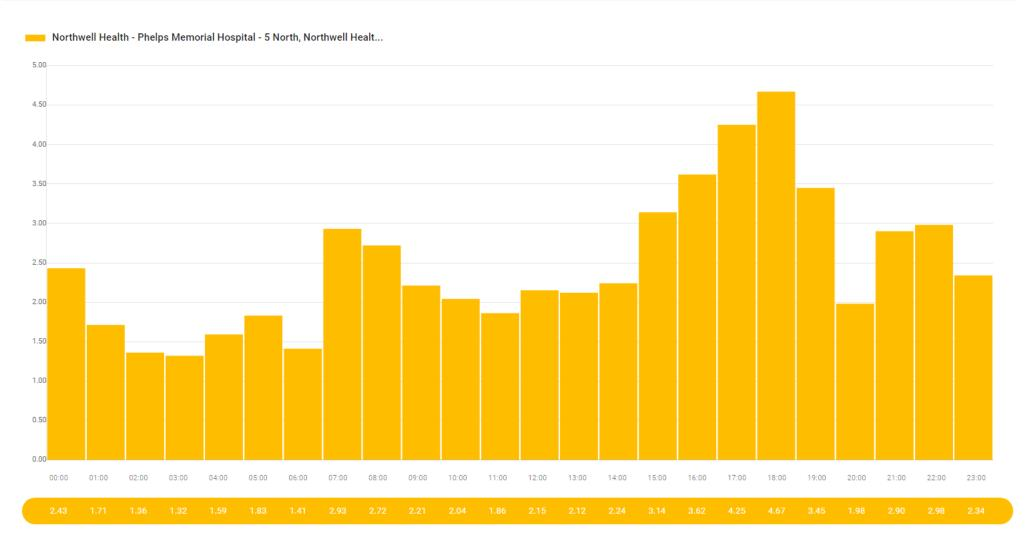
Average Verbal Interventions Per Patient Day





Average Verbal Interventions Per Hour

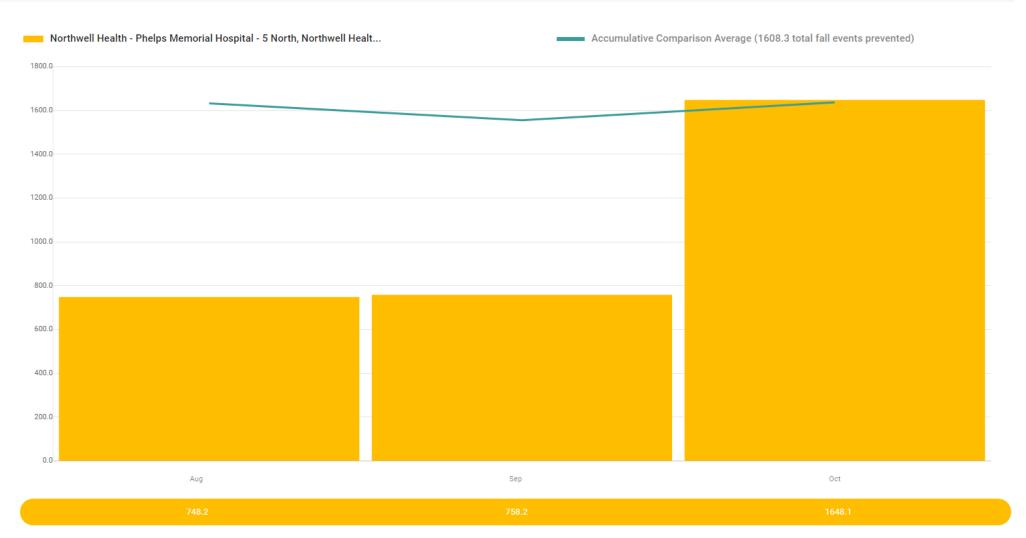
From August 2021 to October 2021



Calculation: Total # of verbal interventions per hour / number of days



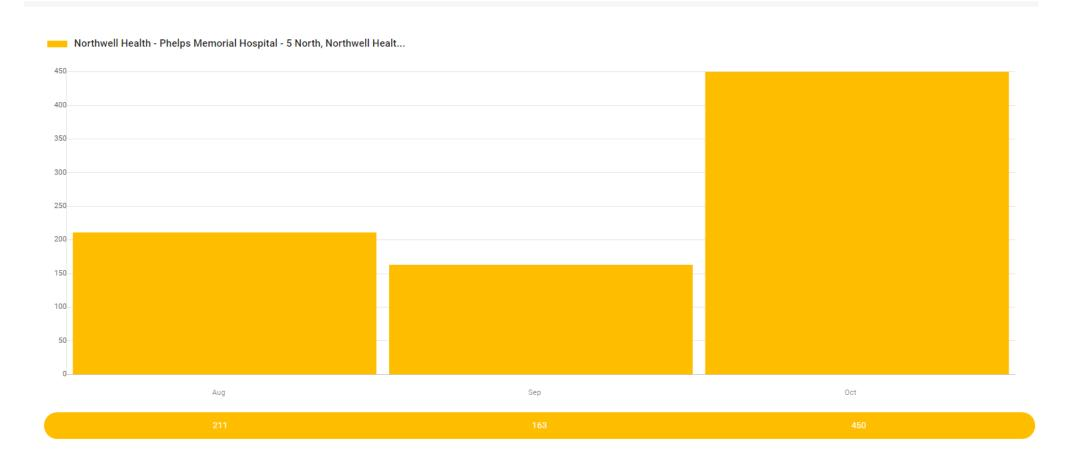
Events Prevented • Fall Events Prevented





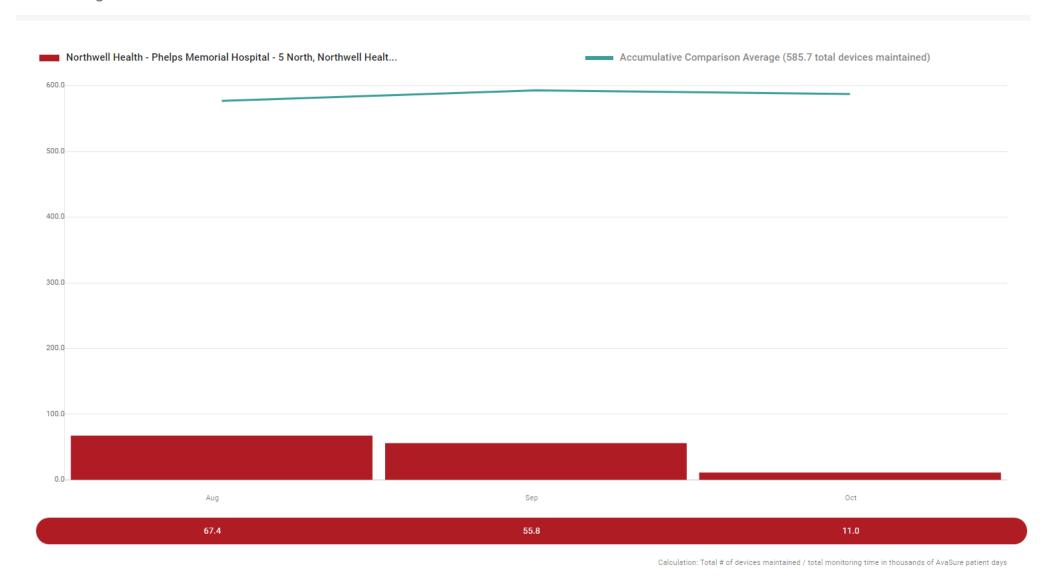


Events Prevented • Fall Events Prevented Number Of Events



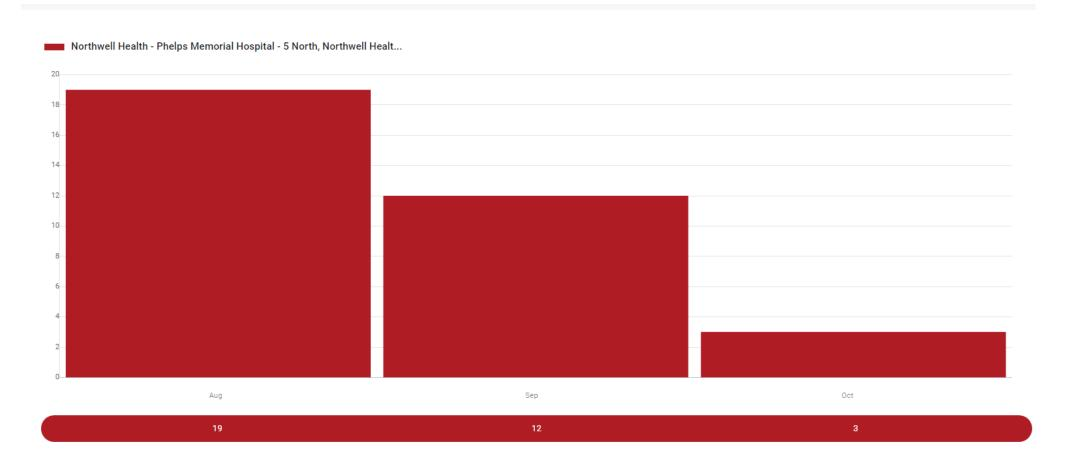


Events Prevented • Devices Maintained



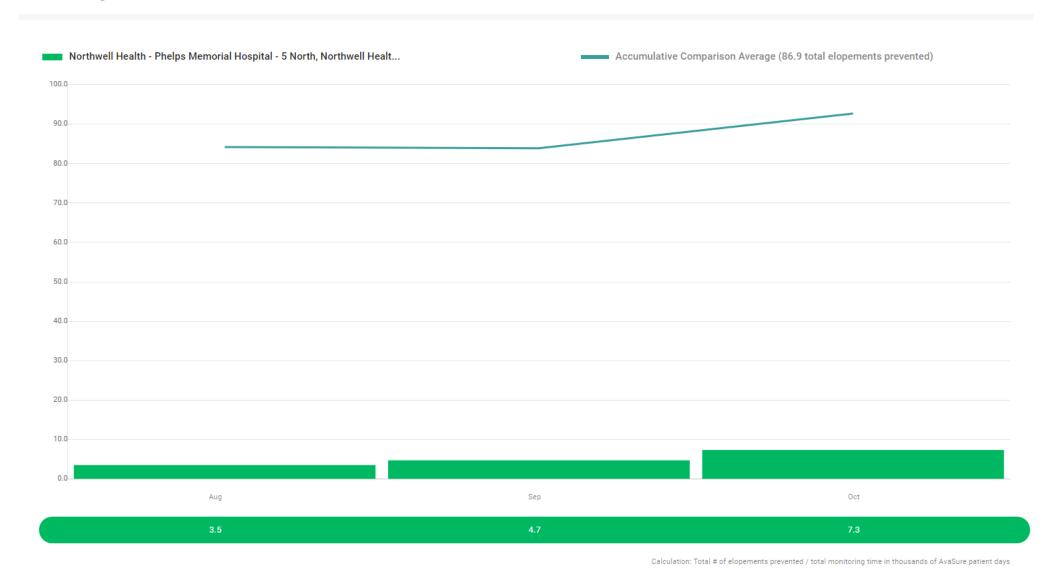


Events Prevented • Devices Maintained Number Of Events





Events Prevented • Elopements Prevented





Events Prevented • Elopements Prevented Number Of Events





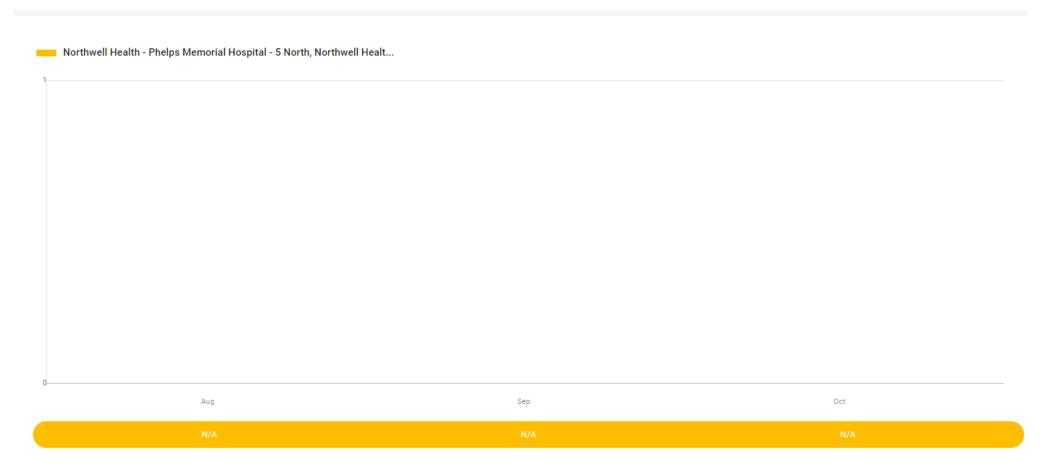
Events Prevented • Abusive Behavior Events Prevented





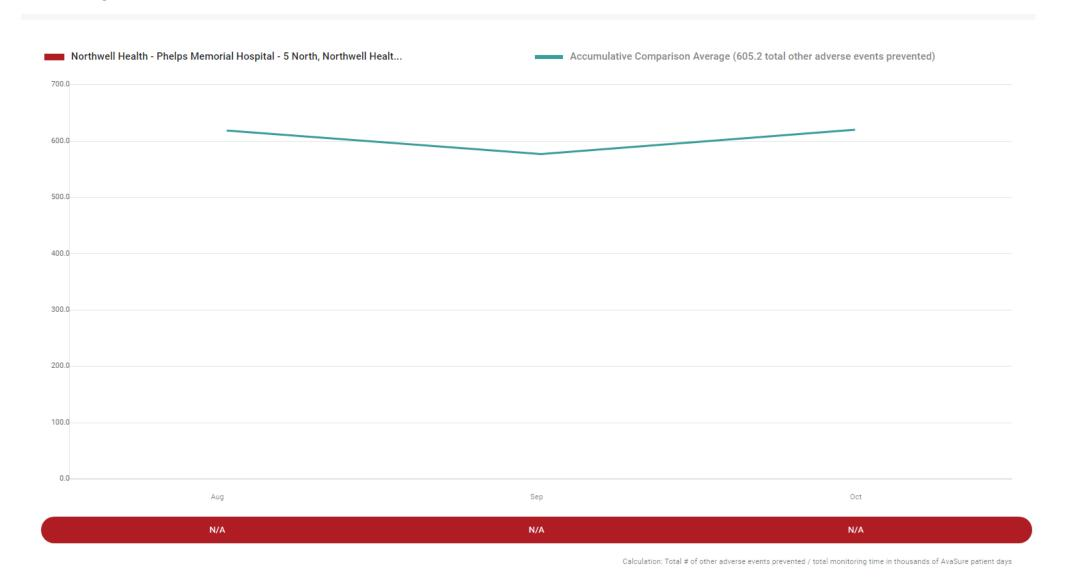


Events Prevented • Abusive Behavior Events Prevented Number Of Events





Events Prevented • Other Adverse Events Prevented





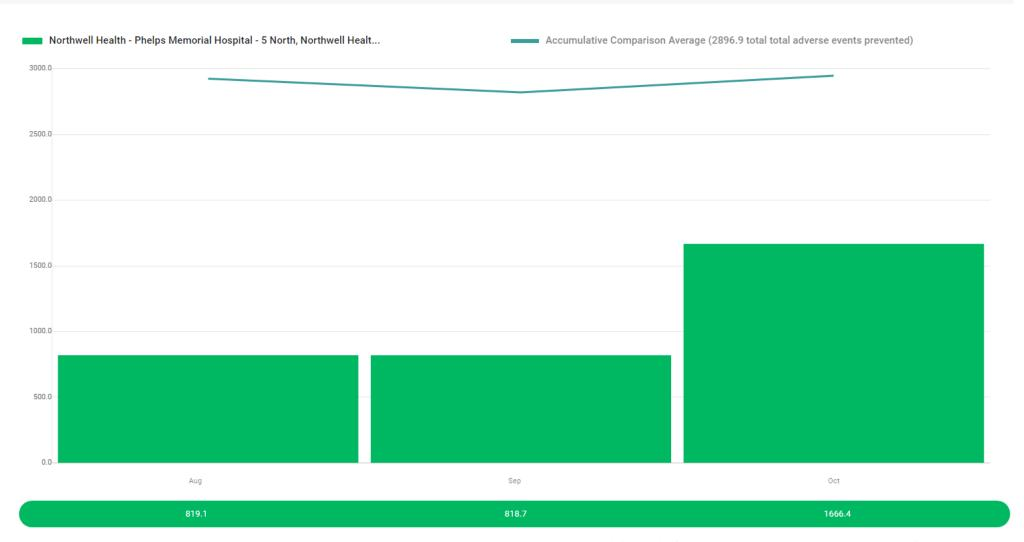


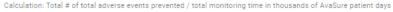
Events Prevented • Other Adverse Events Prevented Number Of Events





Events Prevented • Total Adverse Events Prevented







Events Prevented • Total Adverse Events Prevented Number Of Events

