Chasing Zero CAUTI Program Development Quality & Safety April 2021

**Infection Prevention** 





# Why Change the Culture Around Devices?

	2018	2019	2020	2021
CAUTI Events	0	5	10	3

- 1. Better patient outcomes with Best Practice
- 2. Decreased LOS
- 3. Reputation-"Star Rating"
- 4. Financial Penalties Value Based Purchasing

### **Appropriate Indications**

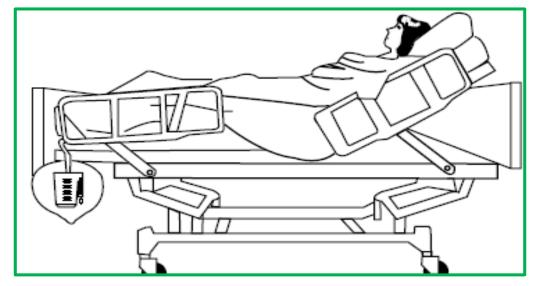
- ICU: Hemodynamically Unstable
- Sacral Decub- Stage 3 and up
- PeriOp Period
- Multiple Trauma and Prolonged Immobility
- End of Life Comfort Care

- Retention/Obstruction
- GU Surgery/Procedure
- Continuous Bladder Irrigation
- Intravesical administration treatment

## Best Practices in Maintaining Indwelling Catheters

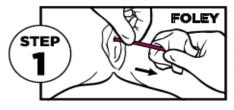
- <u>Continual</u> Reassessment of Need
- Avoid Dependent loops and kinks- use <u>GREEN CLIP</u> and hang at the <u>FOOT of the BED</u>
- Keep bag lower than the bladder and off floor always
- Use STATLock and keep a closed system
- Empty Bag prior to patient transport





### After Peri Care- <u>Hand Hygiene</u> and then Catheter Care EVERY SHIFT and AFTER EVERY PERI CARE

#### FEMALE PROCEDURE



Start at the meatal junction, gently cleanse the first 1-2" of Foley then stabilize Foley with non-dominant hand while cleaning the remainder of the catheter to the bifurcation.

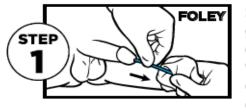
ABIA Clean meatus and distal (far side) labia

LABIA Clean proximal (nearside) labia

STEPS

Clean each inner thigh with a separate cloth in a downward motion

### MALE PROCEDURE



Start at the meatal junction, gently cleanse the first 1-2" of Foley then stabilize Foley with non-dominant hand while cleaning the remainder of the catheter to the bifurcation.



Clean meatus and glans

Clean shaft and scrotum



Clean each inner thigh with a separate cloth in a downward motion

Discard soiled wipe in bedside trash receptacle after each step

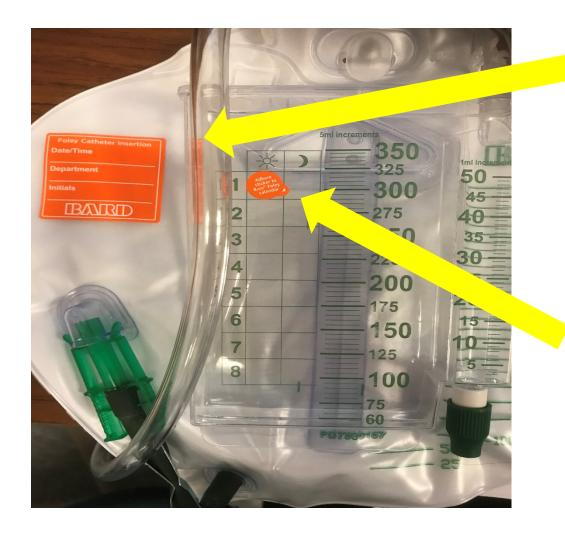
7

STEP

STEP

3

## **Catheter Care Stickers**



- Indwelling Catheter Insertion Sticker with:
- Date
- Time
- Initials
- Department
- Indwelling Catheter Care round stickers:
- Applied once a shift verifying catheter care was completed
- Under the sun or the moon