

BUCKET ELEVATORS



CONTENTS

- 2 AUMUND Bucket Elevators
- 4 Bucket Elevator with central chain Type BWZ
- 8 Double Bucket Elevator Type BWZ-D
- 10 Belt Bucket Elevator Type BWG
- 14 After-Sales Services

AUMUND Bucket Elevators

Throughout more than 85 years of industrial construction, AUMUND has been a trendsetter in conveying technology and offers products of high technical standard and solutions for a variety of applications wherever conveying and storing of bulk materials is required.

AUMUND expertise is acknowledged by customers in all major industries and more than 100 countries.

Availability, service life and low operating costs are key issues for the plant operator.

AUMUND Bucket Elevators, tailor made and continuously developed to suit ever increasing plant and process requirements, offer this availibility combined with performance, flexibility and service life.

With their proven quality, strength and reliability AUMUND Bucket Elevators have become a synonym for efficient vertical transport of any kind of bulk material under severe operating conditions and in continuous operation.

- Lime stone
- Aggregates
- Clinker
- Slag
- Cement
- Gypsum
- Coal
- Ores
- Flyash
- Raw meal
- etc.





Bucket Elevator for cement silo feeding

BUCKET ELEVATOR WITH CENTRAL CHAIN TYPE BWZ

The prominent features of the AUMUND Bucket Elevator type BWZ are the forged central chain and a close bucket spacing. The bulk material is fully taken by the buckets and discharged in a continuous manner to the subsequent conveying systems.

The forged chains feature labyrinth seals and a lubricated bolt and bush connection. The symmetrical design of the chain links, which are fabricated from high-quality forgings, contributes to a long service life.


The buckets are fixed to the chain by means of brackets connected with the chain bolt in a loose fitting. Transmission of vibrations is considerably reduced and the mounting of buckets is simple and easy.



Central chain with bracket



Drive ring supporting chain bush and links



Tension wheel bearing

Characteristic Features of AUMUND Bucket Elevators with Central Chain

- Conveying capacities exceeding 900 m³/h
- Lifting heights to 90 m
- Forged central chain with large link surface (AU06 - AU15)
- Angular brackets for easy bucket fixing (AU04 - AU15)
- Segmented drive ring
- Assembly casing for easy access
- Outstanding service life in continuous operation
- Low maintenance
- High degree of availability

Central Chains for Type BWZ and BWZ-D							
Туре	Chain pitch (mm)	Breaking load (KN)					
AU01	140.0	400					
AU02	152.4	540					
AU04	177.8	800					
AU06	177.8	1,200					
AU13	177.8	1,500					
AU15	177.8	1,800					

The chain tensioning box consists of the guide frame and the tail shaft with integrated tension weight.

AUMUND uses the anti-friction bearing concept with benefits in both life and ease of maintenance.



Bucket Elevator Type BWZ handling pozzolana and limestone



Bucket elevator head with single drive


Bucket Elevator with Central Chain Type BWZ – High Capacities The indicated conveying capacities correspond to a 100% bucket filling (water filling)

Bucket				Drive R	ing ø (mm)			
				790	1,005	1,115	1,215	
Width	Pro-	Volume	Spacing	Speed (m/s)				
(mm)	trusion (mm)	(dm³)	(mm)	1.39	1.56	1.72	1.87	
	(*****)			Calculated Capacity (m³/h)				
400	320	18.0	355.6	253	284	313	341	
450	320	20.3	355.6	286	320	354	384	
500	320	22.7	355.6	319	359	395	430	
560	320	25.5	355.6	359	403	444	483	
630	320	28.8	355.6	405	455	502	545	
710	320	32.5	355.6	457	513	566	615	
800	320	36.7	355.6	516	580	639	695	
900	320	41.4	355.6	583	654	721	784	
1,000	320	46.1	355.6	649	728	803	873	
1,100	320	50.8	355.6	715	802	885	962	
1,200	320	55.5	355.6	781	876	966	1,051	

AUMUND Bucket Elevators with central chain are the ideal solution to raise granular, coarse and abrasive materials.

With bucket widths ranging from 200 mm to 1200 mm they can handle a broad scope of conveying capacities up to more than 900 m³/h.

All AUMUND Bucket Elevators feature a large assembly casing with easy access.



Assembly casing with hinge-supported door for easy maintenance

Rucket Flevator with Central Chain Ivne RM / _	
Bucket Elevator with Central Chain Type BWZ -	
Low to Medium Capacities	
LOW to Medium Gapagnes	

The indicated conveying capacities correspond to a 100% bucket filling (water filling)

Bucket				Drive Wheel	(mm)	
				600	655	730
Width	Pro-	Volume	Spacing	Speed (m/s)		
(mm)	trusion (mm)	(dm³)	(mm)	1.15	1.26	1.40
	()			Calculated C	apacity (m³/h)	
200	210	3.9	280	57		
200	210	3.9	560	29		
250	210	4.7	280	64		
250	210	4.7	560	32		
280	210	5.3	280	78		
280	210	5.3	560	39		
280	250	7.3	305		109	121
280	250	7.3	610		54	60
315	210	6.0	280	89		
315	210	6.0	560	44		
315	250	8.3	305		124	137
315	250	8.3	610		63	69
355	210	6.7	280	99		
355	210	6.7	560	50		
355	250	9.4	305		140	156
355	250	9.4	610		70	78
400	210	7.6	280	112		
400	210	7.6	560	56		
400	250	10.6	305		158	175
400	250	10.6	610		79	99
450	250	12.0	305		179	199
450	250	12.0	610		89	99



Head of Double Bucket Elevator

DOUBLE BUCKET ELEVATOR TYPE BWZ-D

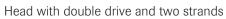
Higher kiln capacities and consequently new grinding processes in the cement industry require Bucket Elevators with conveying capacities of more than 1,800 m³/h.

AUMUND meets these latest requirements with the Double Bucket Elevator Type BWZ-D. By combining two standard Bucket Elevators with central chain, the conveying capacity can be doubled.

The drive head illustration shows the two bucket strands on a common drive shaft, which is supported in pillow-block bearings. Twin drives are installed in order to provide the high drive power required.


The two bucket strands are arranged in one and the same casing. The chutes in the feeding area direct the material to the bucket strands by way of a material flow divider.







	e Bucket cated conve				100% bucke	t filling (wa	iter filling)			
Bucket Drive Ring ø (mm)										
				790	1,005	1,115	1,215			
Width	Pro-	Volume	Spacing	Speed (m/s)						
(mm)	trusion (mm)	(dm³)	(mm)	1.39	1.56	1.72	1.87			
	(11111)			Calculated Capacity (m³/h)						
500	320	45.4	355.6	639	717	791	860			
560	320	51.0	355.6	718	805	888	966			
630	320	57.6	355.6	811	910	1,003	1,090			
710	320	65.0	355.6	915	1,027	1,132	1,231			
800	320	73.4	355.6	1,033	1,159	1,278	1,390			
900	320	82.8	355.6	1,165	1,308	1,442	1,568			
1,000	320	92.2	355.6	1,297	1,456	1,606	1,746			
1,100	320	101.6	355.6	1,430	1,605	1,769	1,923			
1,200	320	111.0	355.6	1,562	1,753	1,933	2,101			



Belt Bucket Elevators handling raw meal

BELT BUCKET ELEVATOR TYPE BWG

Outstanding features of the AUMUND Belt Bucket Elevators are high lifts and conveying capacities. These high-performance bucket elevators are designed for continuous operation with low maintenance requirements.

All drive pulleys feature exchangeable friction linings. The segments can be easily exchanged without opening the belt.

In the elevator boot a bar-type drum ensures the guided return of the belt. Precise parallel guidance is obtained with the parallel tensioning device.

The bucket design and the close bucket spacing are proven assets allowing continuous material take-up and discharge.

The buckets are fastened to the elevator belt with flat head screws of special design engaging in the longitudinal and cross steel cords. Utmost resistance to tearing is thus guaranteed for the buckets. Rubber strips are fitted between bucket and belt.



Pre-heater feeding

Drive drum with friction lining

Characteristic Features of AUMUND Belt Bucket Elevators

- Lifting heights to 175 m
- Conveying capacities exceeding 1,850 m³/h
- Accecpting permanent bulk material temperatures to 130° C
- Continuous material take-up and discharge due to the close bucket spacing
- Straight running belt
- Compact buckets with close spacing
- High tensile strength of the steel-reinforced belts with longitudinal and cross ropes
- Segmented friction linings on all drive pulleys
- Assembly casing with large doors and easy access
- Outstanding service life in continuous operation
- High degree of availability



Bucket strand with close bucket spacing



Elevator boot with parallel tensioning device


Steel-reinforced belt

With their low thickness, the belts allow to use smaller pulley diameters. Depending on the strength class, longitudinal ropes with a diameter of 3.1 up to 5.4 mm and arranged at a distance of 4.75 to 8.8 mm are applied as traction elements. Together with the additional cross ropes, they form a rigid network structure ensuring the high resistance to tearing of the bucket fixation screws. Depending on the strength class, the cross ropes are either provided on one or on both sides.

Belt splicing

Belt splicing is made by clamping the steel ropes in a casting compound box. The rope ends are connected by means of clamps and then cast with a special casting compound. This ensures reliable splicing with no chance for the belt ends to escape

Bucket Bucket Spacing (mm)											
					320	360	400	440	480	520	560
Width (mm)	Pro- trusion (mm)	Volume (dm³)	Speed (m/s)	Pulley ø (mm)	Theoretic	cal Capaci	ty (m³/h)				
400	280	14.0	1.38	800	217	193	174				
500	280	17.6	1.38	800	273	243	218				
500	320	22.6	1.54	1,000		348	313				
630	320	28.6	1.54	1,000		440	396	360	330		
800	320	36.5	1.54	1,000		562	506	460	422		
630	320	28.6	1.72	1,125		492	443	403	369		
800	320	36.5	1.72	1,125		628	565	514	471		
630	360	36.0	1.72	1,125			557	506	464		
800	360	46.0	1.72	1,125			712	647	593		
1,000	360	57.1	1.72	1,125			884	804	737	680	
1,250	360	71.6	1.72	1,125			1,108	1,007	923	852	
800	360	46.0	1.91	1,250			790	718	658	608	
1,000	360	57.1	1.91	1,250			982	893	818	755	
1,250	360	71.6	1.91	1,250			1,230	1,118	1,025	946	
1,600	360	93.0	1.91	1,250			1,599	1,454	1,333	1,230	
800	400	54.9	1.91	1,250				858	787	726	
1,000	400	69.0	1.91	1,250				1,078	988	912	
1,250	400	86.6	1.91	1,250				1,353	1,240	1,145	
1,400	400	97.2	1.91	1,250				1,519	1,392	1,285	1,194
1,600	400	111.3	1.91	1,250				1,739	1,594	1,471	1,366
1,800	400	125.0	1.91	1,250				1,956	1,794	1,656	1,537
2,000	400	140.0	1.91	1,250				2,174	1,993	1,839	1,708

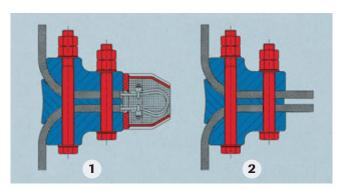


Belt construction

1 Upper cover – carrying side, 2 Upper cross rope, 3 Longitudinal rope (traction element), 4 Bottom cross rope, 5 Bottom cover – backing



Belt splicing




Belt clamp connection

1 Steel-reinforced belt, 2 Textile belt

Low to medium capacity Belt Bucket Elevators

Same as the Central Chain Bucket Elevator, the Belt Bucket Elevator is available for smaller capacities either with the steel-reinforced belt or with a textile belt.



Bucket Elevator for low to medium capacities

Belt Bucket Elevator Type BWG – Low to Medium Capacities The indicated conveying capacities correspond to a 100% bucket filling (water filling)

Bucket						Spacing (m	ng (mm)	
					280	320	360	
Width (mm)	Pro- trusion (mm)	Volume (dm³)	Speed (m/s)	Pulley ø (mm)	Theoretical Capacity (m³/h)			
250	220	5.2	1.25	630	84	73	65	
315	220	6.6	1.25	630	106	93	83	
355	220	7.4	1.25	630	119	104	93	
400	220	8.4	1.25	630	135	118	105	



Splicing of steel-reinforced belt

CONVERSIONS AND REFURBISHMENTS

- Upgrading of existing plant components
- Targeting increased efficiency
- Higher output
- Improved availability

With our expert team of engineers planning selective modernisation measures, we pay special attention to the upgrading of existing plant components, targeting increased efficiency, higher output rates and improved availability. Upgrading of your materials handling and storage equipment to state-of-the-art technology is achieved through a tailor-made refurbishment process under optimum utilisation of time and budget.

Most of the existing components are re-used in the refurbishment process to save cost.

Engineered conversions and refurbishments for increased efficiency and output are performed on AUMUND equipment as well as on the equipment of other manufacturers.

AFTER-SALES SERVICES

Customer Proximity around the World

At AUMUND, service does not end at the sale of the equipment. It's the beginning of a long-term partnership. AUMUND offers you a full range of services – from commissioning to the delivery of quality spare and wear parts to customized preventive maintenance programs and equipment upgradings. The benefits for you: Maximum equipment efficiency at lower operating costs.

Commissioning and Field Service

Today, presence "on the spot" is an absolute "must". Therefore, our commissioning and service engineeres operate from support centers on all continents to guarantee immediate and competent support.

Spare and Wear Parts

A comprehensive range of genuine spare parts is available for our entire product range from stocks in Germany, Great Britain and the USA. Our product specialists provide assistance and respond instantly.

Retrofits

Aged and worn equipment? Capacity increase needed? Too high operating cost? Aumund "just as new" retrofits are economical and tailor-made solutions for improving your existing equipment at reasonable cost.

Preventive Maintenance

Knowing beforehand that service will be needed allows you to schedule downtime and save money with timely repairs. Repairs or retrofits can be accurately anticipated allowing for the downtime to be at the most convenient times and at the lowest possible cost.



THE AUMUND GROUP

GERMANY

AUMUND Fördererbau GmbH

Saalhoffer Strasse 17, 47495 Rheinberg Phone: +49 - 2843 - 72 0 Fax: +49 - 2843 - 6 02 70 e-mail: aumund@aumund.de www.aumund.com

AUMUND Fördertechnik GmbH

Saalhoffer Strasse 17, 47495 Rheinberg Phone: +49 - 2843 - 72 0 Fax: +49 - 2843 - 6 02 70 e-mail: aumund@aumund.de www.aumund.com

AUMUND Logistic GmbH

Saalhoffer Strasse 17, 47495 Rheinberg Phone: +49 - 2843 - 72 0 Fax: +49 - 2843 - 72 47 3 e-mail: logistic@aumund.de www.aumund.com

SCHADE Lagertechnik GmbH

Dorstener Strasse 360, 44653 Herne Phone: +49 - 2325 - 58 74 0 Fax: +49 - 2325 - 58 74 74 e-mail: info@schade-lagertechnik.de www.schade-lagertechnik.com

GREAT BRITAIN

B&W Mechanical Handling Ltd.

Gemini House Cambridgeshire Business Park, 1 Bartholomew's Walk Ely, Cambridgeshire CB7 4EA Phone: +44 - 1353 - 665 001 Fax: +44 - 1353 - 666 734 e-mail: sales@bwmech.co.uk www.bwmech.co.uk

INDIA

AUMUND Engineering Private Ltd.

2nd Floor, Lakshmi Neela Rite Choice Chambers · 9, Bazulla Road, T. Nagar Chennai - 600 017 Phone: +91 - 44 - 4393 63 00 Fax: +91 - 44 - 2815 60 46 e-mail: aumund@vsnl.com

RUSSIA

AUMUND Representative

Office Moscow German-Russian House, Office 44 ul. Malaja Pirogovskaja 5 119435 Moscow Phone: +7 - 495 - 28 79 002 Fax: +7 - 495 - 28 79 006 e-mail: info@aumund.ru

HONG KONG SAR

AUMUND Asia (H.K.) Limited

Suite 1301, Oxford House, Taikoo Place, 979 King's Road, Quarry Bay Hong Kong Phone: +852 - 3695 - 43 33 Fax: +852 - 3695 - 43 11 e-mail: info@aumund-asia.com

THE NETHERLANDS

AUMUND Holding B.V.

Spoorstraat 42-52, 5911 KJ Venlo Phone: +31 - 77 - 320 01 11 Fax: +31 - 77 - 320 07 28 e-mail: info@aumund-holding.nl

SWITZERLAND

AUMUND AG

Arther Strasse 3, 6301 Zug Phone: +41 - 41 - 710 10 82 Fax: +41 - 41 - 710 42 02 e-mail: info@aumund.ch

POLAND

AUMUND Polska

Representative Office ul. Lektorska 34 G 44-210 Rybnik

Phone: +48 - 32 - 426 32 11 Fax: +48 - 32 - 426 32 01 e-mail: aumund@post.pl

FRANCE

AUMUND France S.A.R.L.

43, rue de Trévise, F 75009 Paris Phone: +33 - 1 - 42 46 72 72 Fax: +33 - 1 - 42 46 72 74 e-mail: aumund@aumund.fr

BRAZIL

AUMUND Ltda.

Rua Haddock Lobo, 337 - 11. andar 01414-001 São Paulo, SP Phone: +55 - 11 - 3059 0160 Fax: +55 - 11 - 3059 0161 e-mail: aumund@aumund.com.br

USA

AUMUND Corporation

1825 Barrett Lakes Boulevard Barrett Lakes Center II, Suite 520 Kennesaw, GA 30144 Phone: +1 - 770 - 226 - 95 78 Fax: +1 - 770 - 953 - 48 44 e-mail: sales@aumundusa.com

P.R. CHINA

AUMUND Machinery Trading (Beijing) Co. Ltd.

Rm. 7-8, 22-F, East Ocean Centre No. 24 Jianguomenwai Avenue Chaoyang District Beijing 100004 Phone: +86 - 10 - 65 15 58 13 / 14 Fax: +86 - 10 - 65 15 58 15 e-mail: aumund@aumund.cn



AUMUND Headquarters in Rheinberg, Germany

AUMUND GROUP

Your partner for all requirements regarding material handling and storage.

We design, engineer, manufacture, erect and service reliable equipment.

Reputation and competence proven by more than 10.000 installations in over 100 countries.

www.aumund.com

GB Technical data subject to change without notice A-GB-00-XI/09-LA. © 2009 By AUMUND Foerdertechnik GmbH. All rights reserved,